

Department of Agriculture Government of Maharashtra



The World bank assisted

Hon. Balasaheb Thackeray Agribusiness & Rural Transformation (SMART) Project

मा. बाळासाहेब ठाकरे कृषी व्यवसाय व ग्रामीण परिवर्तन (स्मार्ट) प्रकल्प

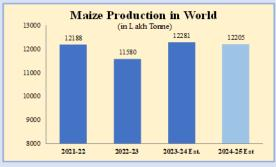
REVISED COMMODITY PRICE FORECAST REPORT (OCTOBER-DECEMBER 2024)

Market Intelligence and Risk Mitigation Cell, Pune

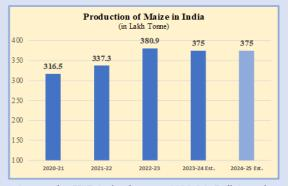
Project Implementation Unit -Agriculture

August -2024

Maize is one of the most important cereal crops cultivated globally. In India, maize is cultivated throughout the year in most of states for various purposes including grain, feed, fodder, food and industrial products. The maize prices are determined by supply and demand factors in India.

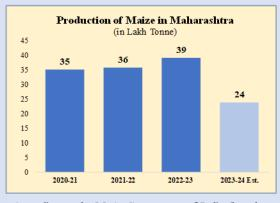


As per the USDA, maize production will decrease by 0.6 percent in 2024–25 compared to last year.



As per the USDA, in the year 2023-24, India's maize production is expected to decrease by 1.5 percent compared to the previous years. The production of maize in 2024-25 is expected to be same as in 2023-24.

The Central Government has notified a total import of 5 lakh tonnes of maize on June 26, 2024.



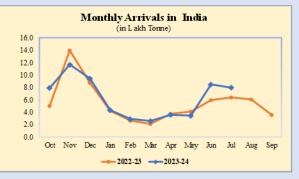
According to the MoA, Government of India (based on 3rd advance estimates), the total maize production in the state is estimated to decrease by 38.81 per cent in 2023-24 as compared to the previous year.

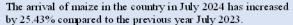
Kharif maize production is estimated at 14.39 lakh tons, which is a 53 % decrease compared to last year.



According to the USDA, maize exports are estimated at 6 lakh metric tons in 2024–25, which is a decrease of 25% compared to last year.

India's maize exports fell to a four-year low in the 2023–24 period due to higher domestic prices and a reduced crop. The increased demand from ethanol, poultry, and starch manufacturers also contributed to the decline in exports.







* Prices of August 2024 (up to 20 August)

During the last three years, the average prices of maize in Nandgaon market for the month of October to December was as follows:

October to December 2021 - Rs 1527 Qtl.

October to December 2022 - Rs 1877 Qtl. October to December 2023 - Rs.2000 Qtl.

The minimum support price (MSP) of Maize for 2024-25 is. Rs.2225 per qtl.

Forecast of Maize Price in Nandgaon market for October to December 2024 is Rs. 2000 to 2500 Qtl.

Market Intelligence and Risk Mitigation Cell

Tur: India is the largest producer and consumer of Tur in the world. Maharashtra, Karnataka and Uttar Pradesh account for more than 60% production of Tur in India. Tur market is influenced by last year's inventory, imported stocks lying in various ports and current year's production. Government has opened up Tur for export and set restrictions on pulses imports.

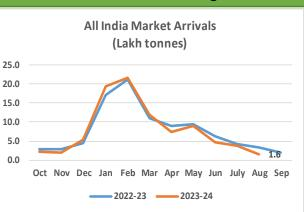


Tur is kharip crop, sown in june-July, harvested in Dec-Jan. According the latest estimates released by Government of India, the production of Tur in 2023-24 is around 33.39 lakh tonnes, which is slighly equal to the previous year.

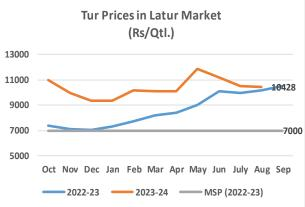
Production in Maharashtra is expected to increase from 8.6 lakh tonnes in 2022-23 to 8.7 lakh tonnes in the Current year (2023-24).



The Imports of tur have been decreased during 2023-24 as compared to the previous year (2022 -23), while the export have been increased during 2023-24 as compared to the previous year (2022 -23).



The peak marketing season for Tur is between Dec and April. The arrivals in August (Till 21st August 2024) in the current year (2023-24) are lower than previous year. During August 2024 they are 1.6 lakh tonnes, as compared to 3.3 lakh tonnes in the corresponding period, last year.



Since Dec 2022, the prices of Tur have been increasing; The prices of tur in current year are higher than the prices in the previous year.

The average prices during October-December in last three years were:

October-December 2021 :	Rs.
October-December 2022 :	Rs.
October-December 2023 :	Rs.1

October-December 2023 : Rs.10,072/quintal The Current prices are above than the Minimum Support Price announced for the kharip season 2024-25 (Rs. 7,550/quintal).

5,950/quintal

7,184/quintal

Forecast of Prices for latur Market

October to December 2024: Rs. 10,000 to 12,000/Quintal

(The forecast is made with the assumption that the imports in the current year will be more than the last years) This Price forecast is FAQ grade of Tur

Market Intelligence and Risk Mitigation Cell

Gram: Gram (Harbhara) is one of the major rabi pulse crops cultivated and consumed in India. It is also known as Bengal gram. Gram is second most important pulse crop in the world which accounts for about 20% of the world pulses production. Six countries including India, Australia, Turkey, Myanmar, Pakistan and Ethiopia account for about 90% of world gram production. India is the major producing country of gram, contributing for over 70-75% of total production in the world. Gram accounts for about 40 - 50% of total pulses produced in the country. It is consumed in whole, split (Dal) and floor (Besan) forms, all over the country.



Gram is a Rabi crop, sown in October - November, harvested in March -April. According to latest Advance estimate released by Government of India, the production of Gram in 2023-24 will be around 121.6 lakh tonnes, almost equal to the previous year.

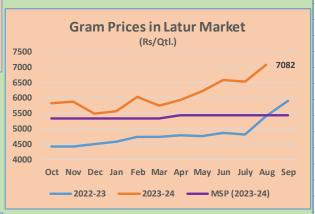
Production in Maharashtra is expected to increase from 27.2 lakh tonnes in 2021-22 to 29.7 lakh tonnes in the Current year (2022-23).



The Export of gram have been decreased during 2023-24 as compared to the previous year (2022 -23), while the import have been increased during 2023-24 as compared to the previous year (2022 -23).



The peak marketing season for Gram is between March and May. The arrivals in August (Till 21st August 2024) in the current year (2023-24) are Lower than previous year. During August 2024 they are 0.7 lakh tonnes, as compared to 0.9 lakh tonnes in the corresponding period, last year.



Since October 2022, the prices of Gram have been increasing; after August 2023, they are higher than the Minimum Support Price announced for the current Rabi season (2023-24)

The average prices during October-December in last three years were:

October-December 2021:
October-December 2022 :
October-December 2023 :

Rs. 4,569/quintal Rs. 4,450/quintal Rs. 5,736/quintal

The Minimum Support Price announced for the current Rabi season (Rs. 5,440/Quintal).

Forecast of Prices for Latur Market

October-December 2024: Rs. 6,000 to 8,000/Quintal

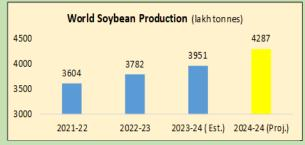
This Price forecast is FAQ grade of Gram

Market Intelligence and Risk Mitigation Cell

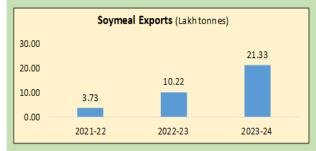
Soybean: Soybean is an important international oilseed crop and also commonly known as 'Golden bean'. The processed soybean is the major source of protein. The prices of soybean are primarily determined by supply and demand factors not only in India but also in major producing and consuming countries of the world.



As per the USDA report (August 2024), Indian soybean production is projected 128 lakh tonnes for MY 2024-25, which is 8% higher than previous year.



Global soybean production is estimated 4287 lakh tonnes for MY 2024-25. Which is 8.5% higher that previous year (3951 lakh tonnes MY-2023-24). (Source: USDA, WASDE, August 2024)



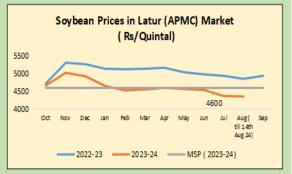
India's Soymeal exports has been increased in FY 2023-24, than the previous year. FY 2023-24, India exported 21.33 lakh tonnes of soymeal. Current year, India exported 4.97 lakh tonnes soyameal during April to June 2024. (Source : SEA report, July 2024).



India's soybean oil imports has been decreased in 2022-23, than the previous year. India imported 18.68 lakh tonnes of soya oil during Nov.2023 to June 2024 (Source : SEA report, July 2024).



The monthly market arrivals of soybean in 2023-24 has been higher than the previous year in April 2024 onwards.



The prices of soybean in current year are lower than the previous year and also priaces are lower than the MSP (MSP for MY 2023-24 : Rs.4600/qlt.) The average prices of soybean for the month of October to December during last three years were:

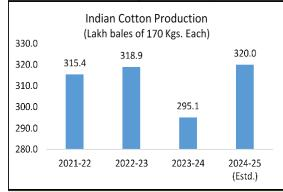
October to December 2021: Rs. 5980/ qtl. October to December 2022: Rs. 5425/ qtl. October to December 2023: Rs. 4854/ qtl. The MSP for MY 2024-25 is Rs. 4892 per quintal.

Forecast of Prices for Latur Market October to December 2024 : Rs- 4300 to 5000 per quintal

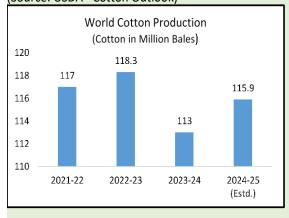
This price forecast is for FAQ grade of soybean.

Cotton

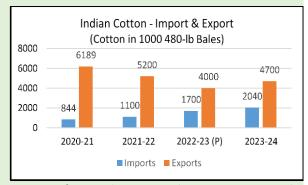
Cotton is one of the most important commercial crop cultivated in India which is known as 'White-Gold'. Globally India is the major producing country of cotton followed by China and U.S.A. It accounts around 25% of the total global cotton production.



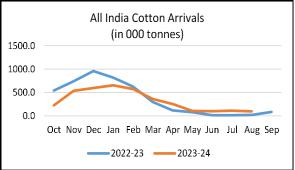
USDA-FAS Mumbai estimates marketing year (MY) 2024/25 India cotton production at 25.4 million 480 lb. bales on 12.4 million hectares area planted, a two percent decrease from the previous year due to the expectation that farmers will shift cotton acreage to higher return crops such as pulses, maize, and paddy. (Source: USDA –Cotton Outlook)

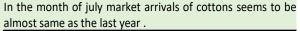


world production is estimated to increase to 115.9 million bales in 2024/25 due to an increase in harvested acreage. Overall, the outlook for world cotton demand for the 2024/25 marketing year takes on a more positive tone as the economic outlook has improved in the past month.



In terms of national imports and exports, imports and exports are projected to increase in 2023-24 over the previous year. The same trend is seen globally, with an average increase of 6% in imports and exports over the previous year.







The prices of cotton in Akola market are above the Minimum Support Price (MSP). Last three years Oct-Dec. qtr. Prices were as follows Oct. to Dec. 2021 – Rs. 7,939 per qtl. Oct. to Dec. 2022 – Rs. 8,762 per qtl. Oct. to Dec. 2023 – Rs. 7,075 per qtl.

Forecast of Cotton Prices for the Month of October to December 2024 is Rs. 7,000 to 8,000/- Qtl.

Disclaimer – The purpose of this report is to analyze the existing market situation and estimate the price trends in future. The forecasts are subject to change due to changes in international prices, Climate factors, Economic Factors and Government policies. Thus, actual market prices may be different than the forecasted prices. Hence readers are required to use caution while using these forecasts.

For further information

Market Intelligence & Risk Mitigation Cell PIU-Agriculture

Hon. Balasaheb Thackeray Agribusiness and Rural Transformation Project (SMART)

Sheti Mahamandal Bhavan, 270 Bhamburda, Senapati Bapat Road, Pune - 411016. Tel.: 020- 25656577, Toll Free-1800 210 1770, E-mail: <u>mirmc.smart@gmail.com</u> Website – <u>https://www.smart-mh.org</u>